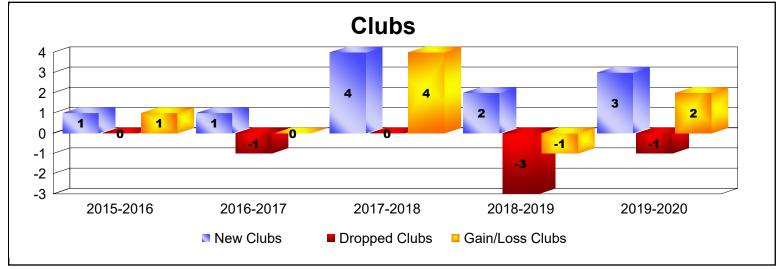
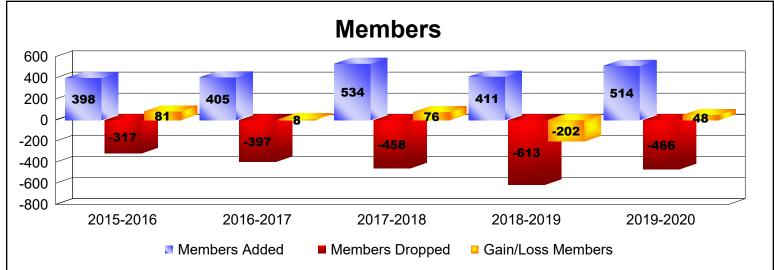
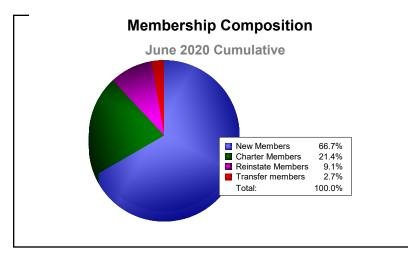
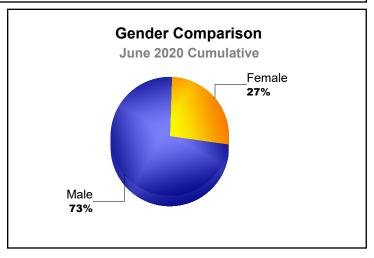
District 300D2 As of June 2020 Cumulative

Year	New Clubs	Dropped Clubs	Gain/ Loss Clubs	New Members	Charter Members	Reinstate Members	Transfer Members	Total Member Added	Total Members Dropped	Gain/ Loss Members
2015-2016	1	0	1	320	41	24	13	398	-317	81
2016-2017	1	-1	0	317	38	22	28	405	-397	8
2017-2018	4	0	4	365	140	10	19	534	-458	76
2018-2019	2	-3	-1	292	67	33	19	411	-613	-202
2019-2020	3	-1	2	343	110	47	14	514	-466	48
Average	2	-1	1	327	79	27	19	452	-450	2









MBR0065 Page 1 of 1 7/7/2020 3:42:50AM